VM-7000 Galvibro (미진동측정기)



VM-7000 용도

- 건축물의 지반과 바닥진동의 전달평가
- 반도체 제조설비와 레이저 등 진동에 민감한 정밀기계의 설치환경 계측
- 교량등의 구조물 진동
- 수력발전기계 등 저속기계에서의 보수관리
- 승차하는 제품의 미진동 계측

G 5. 25. 15. 115. 115. 15		
사양 / 제품번호	VM-7000	
Measuring Range		
Acceleration (ACC)	0.3Hz ~ 300Hz	
Velocity (VEL)	0.3 ~ 300Hz 0.1, 0.3, 1, 3, 10, 30m/s ² ,6-ranges	
Displacement (DISP)	3 ~ 300Hz 1, 3, 10, 30, 100 mm/s 5-ranges	
	3 ~ 100Hz 0.1, 0.3, 1, 3, 10mmp-p 5-ranges	
Indication	EQP, RMS value (ACC, VEL), EQP (DISP)	
Accuracy		
Frequency Response	Within $\pm 5\%$ (at 16Hz typical)	
Sensitivity Error	Within ±5% (at 16Hz FS)	
Sensitivity Switching Error	Within ±2%	
Meter Linearity	Within ±1.5% of F.S.	
Output		
Waveform Output	AC OUT 0 ~ ±1V (with a load ≥10k Q)	
Level Output	DC OUT 0 ~ +1V (with a load ≥ 10k Q)	
Power Supply		
Battery	6F22:1pce, Life time:20hrs approx. at continuous use	
External battery	9 ~ 18 V, 20mA max.	
AC Power supply	100VAC (with optional AC adapter)	
Calibration Output	16Hz sinusoidal wave	
	Level is adjustable using variable resistor in battery box	
Dimensions & Weight	Main unit:80W×166H×38Dmm, 320g	
	Pickup: 45W ×45H ×45Dmm, 200g	

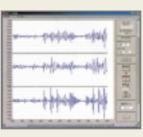
Signal Conditioner (다-채널 소음/진동 분석기) V/V/-5123/6

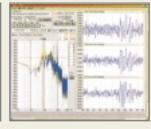


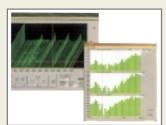
- 8채널 소음진동분석
- FFT 분석기능, 1/1~1/24 octave band 분석기능
- 미진동 측정용 서보형가속도계 직접연결 가능
- 컴퓨터로의 빠른 데이타 전송

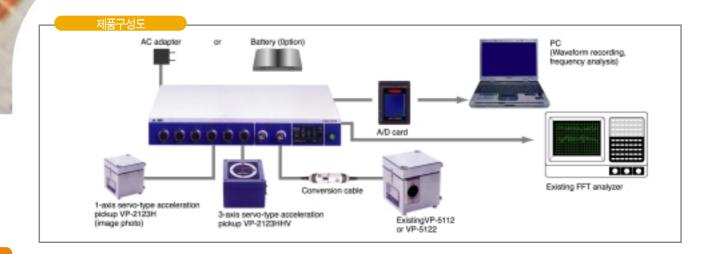
Data분석 Software











VM-5123/6 HARDWARE

Oten dend Forestien

Functions Specifications Remark Measurig Vibration input ×6 Servo-type acceleration pickup Channel No. (CH1 ~ CH6) (1-axix & 3-axis type available) Voltage input×2 Voltage input from sound (CH7 ~ CH8) level meter, manometer, themometer and hygrometer etc. Input Coupling CH1 ~ CH6 AC/DC CH1 ~ CH6 CH7 ~ CH8 DC AC: 0.1Hz~DC, Zero adjustment, Gravity acceleration cancel function CH7 ~ CH8 DC only CH1 ~ CH6 CH1 ~ CH6 Frequency 0.1Hz/DC~12Hz(±0.5dB) Setting by variable low-pass filter Response 0.1Hz/DC~30Hz(±0.5dB) (fc=20Hz,50Hz,100Hz) 0.1Hz/DC~60Hz(±0.5dB) CH7 ~ CH8 CH7 ~ CH8 Setting by ON/OFF of low-pass filter $DC \sim 12 kHz (\pm 0.5 dB)$ (fc=20kHz) $DC \sim 50kHz(\pm 0.5dB)$ Measuring CH1 ~ CH6 Amplifier Range 0.01m/s²,0.1m/s²,1m/s²,10m/s² CH7 ~ CH8 Voltage signal of ±5V full scale Output Signal ±5 full scale 2-system (for recorder, waveform output waveform recording, for analysis) ±0.5% full scale Linearity Range Error +2% >100dB (measuring range:10m/s²) S/N Ratio >96dB (measuring range:1m/s²) >80dB (measuring range:0.1m/s²) $>\!\!60dB \;(measuring\;range:\!0.01m/s^2\!)$ Cailbration Signal Ouput Equivalent to 12Hz full scale Calibrated at 0.01m/s² range External Measurng range: Control by TTL level signal Control Low-pass filter Power Supply 9 ~ 12VDC, 2A Power When picup is connected, Consumption 0.8Xaxis number is added Ambient Temperature 0 ~ +50 ℃ Outer Dimensions 240(W) ×150(D) ×35(H)mm Weight 920g approx

Optional Function

Item	Functions	Specifications	Remark
Hardware	Output Cable Battery Pack	Mini plug-BNC 1.5m Continuous drive >3hrs at 6-ch measurement	Battery for note PC
Waveform	A/D card	16 bit, 8-ch	
Data Recording	Exclusive Software	Waveform data recording. analysis	Standard package/ full package
Analysis System	Note PC	Windows 98 model	Exclusive software install, operation check

WAVEFORM DATA RECORDING, ANALYSYS SYSTEM SOFTWARE

Standard Function

Item	Functions	Specifications	Remark
Recording	Recording Channel	Max. 8	
_	Max. Sampling Rate	50kHz / Channel number	
	Recording	Momentary recording,	
	Operation	continuous recording	
	Trigger Function	Single, Repeat	
	Waveform Display	Time width 10,000 point fix	
	Recording	Depends on available	Consumption(MB)=
	Time	HDD space	4xsampling rate(Hz) × Channel
			No. ×Recording time(sec) ×10 ⁻⁶
	Remote Control	Control of VM-5123/6	Control of filter, measuring range
Analysis	Time Series	Normal display	Zoom between cursor, Auto scale
	Waveform Display	All data compression display	Thinning display
	Time Series	Max. value, Min. value,	
	Waveform Search	Threshold	
	Time Series	Calculation	Average value, rms value,
	Waveform Edit	between cursor	double amplitude, time difference
		Any filtering	HPF, LPF, Band-pass, Band stop
		Differential. Integral	1-time differential, 2-time differential,
		function	1-time integral, 2-time integral
		DC processing	Delete, Extract
		Calculation among channel	+ - × ÷
		Uint conversion	Any setting
		Envelop	
		Moving average	
	Frequency	Window function	Hanning,
	Axix Display		Hamming, Rectangular, FlatTop, Blackman
		Cursor function	Frequency difference, level difference, rms value calculation between cursor
		Zoom function	
	Analysis	Averaging function	Vector averaage, RMS
	Function	Averaging ranouon	average, peak hold, Waterfall
		Transfer function	
	Text File	Time series wavefor,	
	Output	Frequency axis data	
Others	Temperate	Save of	
0070	Save function	all environmental setting	
	Caro fallolloll	an onvironmental setting	

Optional Function

Item	Function	Specifications	Remark
Recording	Voice memo	Wave data file	Sound board,
	function	generation	microphone is necessary
Analysis	Sound sensitivity	A.B.C curve	
	Compensation		
	Octave Analysis	1/1,1/3,1/6,1/12,1/24	
	Histogram Analysis		